# COOWIN WPC WALL CLADDING

For Commercial And Residential

Landscape

Architecture

Industrial

Nautical



#### WPC WALL CLADDING



OOWIN Wood-plastic Composite (WPC) hard decking material is manufactured from a combination of plastic (RESIN), natural fiber and some additives (eg.anti-uv, anti-ageing) and use special equipments to blend them. It mixes natural fiber and plastic perfectly to keep the natural impression of wood and with rich colors of plastic. It has gradually replaced wood and plastic, getting widely used in more and more fields.

#### **COOWIN GROUP**

Qingdao barefoot construction material Co., ltd Chengyang District, Qingdao City, Shandong Province, China, 266108

www.coowingroup.com

Tel: +0086-532-67731461

Fax: +0086-532-67731463

24-hours hotline: 0086-189-54248234













### OUT DOOR DECORATION



#### WPC Wall Cladding

## **EXCELLENT FEATURES**

NATURAL - LIFE - SAVE WORRY

Comparing timber with Coowin Wood composite product. after two years of time-tested about water(rain), climate(hot-cold),

UV-arrounding(sunshine) and moth-eaten, you can see the real picture show. The WPC still keep their excellent performance. But the Timber have become crack, fade, moth-eaten, aging and rotten.

| _      |   | 050                           | The state of the s |   |
|--------|---|-------------------------------|--|---|
|        | Keep the excellent character of plastic | Have the properties of wood   | Produce fire-new WPC   |   |
| #<br># | Weatherproof                            | Easy to cut, fix and glue     | Can be recycled with 100%  |   |
| 1      | No crack, split, warp, or splinter      | Easy to tenon, drill and nail | No sting or wood   |   |
|        | High dimensional stability              | Natural feeling               | Requires less routine maintenance  | / |
|        | Resistance to insects                   | Resistance to UV              | Environmental friendly   |   |
|        | Easy to manufacture manifold profiles   | Innocuous                     | Multicolor, and needn't to paint   |   |

WPC is a perfect composite combined by natural fabrics and plastic. Its properties are outstanding: high strength, high stiffness, anti-acid & alkali, erosion-proof, non-distortion, formaldehy deexcluded, easy to recycle, etc. And it can be made into various of sections and natural feature of timber, At the same time, the disadvantages of timber, like cracking, moth and weakness in durability, are all overcomed by the use of WPC. Furthur more, the outstanding properties of WPC make it unnecessary to paint and maintain. In China, we take the lead in developing WPC for landscape architecture.

FAX: +86 532 6773 1463

With scientific mixture of materials and advanced techniques, the COOWIN



#### What's the advantages of COOWIN WPC wall cladding?










#### COOWIN WPC Wall Cladding Catalog

| No. | Item   | Section Size<br>(Width x<br>Thickness) | Picture | Profile | Loading<br>quantity /20FT | No. | Item                      | Section Size<br>(Width x<br>Thickness) | Picture | Profile                                | Loading quantity<br>/20FT |
|-----|--------|--|---------|---------|---------------------------|-----|---------------------------|--|---------|--|---------------------------|
| 1   | TF-04N | 140x21mm                               |         |         | about 8000m<br>(960m2)    | 7   | CW-02<br>3D Wood<br>Grain | 157x21mm                               |         |  | about 7000m<br>(940m2)    |
| 2   | TF-04E | 140x21mm                               |         |         | about 8000m<br>(960m2)    | 8   | TF-04D                    | 185x30mm                               |         |  | about 6000m<br>(1000m2)   |
| 3   | TF-04W | 157x21mm                               |         |         | about 7000m<br>(940m2)    | 9   | TH-50                     | 245x23mm                               |         |  | about 3300m<br>(850m2)    |
| 4   | TF-04K | 157x21mm                               |         |         | about 7000m<br>(940m2)    | 10  | TH-05                     | 139x9mm                                |         | 3                                      | about 15000m<br>(1800m2)  |
| 5   | CW-01  | 150x21mm                               |         |         | about 8000m<br>(1000m2)   | 11  | TH-05C                    | 140x13mm                               |         | ************************************** | about 10000m<br>(1400m2)  |
| 6   | TF-04S | 150x21mm                               |         |         | about 8000m<br>(1000m2)   | 12  | TH-10                     | 124x23mm                               |         |  | about 7000m<br>(850m2)    |

popular colors of top 6, and they belong to cedar, red pine, red wood, gray, blue gray and coffee. Besides, Coowin R&D experts have developed brand new art color, which can satisfy the personal requirements.



#### **After 3D Embossing**

Art Color









Red wood

#### **After Sanding**

Art Color











Cedar

Red pine Red wood Light Gray Red Brown


There are different kinds of surface treatments for Coowin production, including groove, sanding, embossing, 3D embossing. Based on various market research, Coowin has concluded the most

## WPC WAII CLADDING SURFACE CHOOSE COOWIN

## 3D Embossing Modern (3D Embossing) Classical (3D Embossing) Retro (3D Embossing)







#### 3D Embossing







Classical (3D Embossing)



Retro (3D Embossing)

#### WPC WALL CLADDING

## INSTALLATION

#### Summary


Before we install the wall cladding, the joist must be installed first. Because we need to fix the wall cladding on the joist.(If the aluminum or steel frame as the joist is also okay) Of course, you can install the wall panel on the wall directly, but it need to be allowed by the architect.

Then span of every two joists is normally 300 mm.

Install the starting clip in the bottom of the joist.

According to the design of the wallpanel peg graft, it can be installed quickly from bottom to top.

Except the bottom layer of the wall panel needs the starting clips, the other parts wall panel requires only screws.



#### **Installation** & **Instruction**

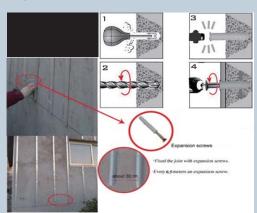
#### Tools & Accessories



Wall Cladding TF-04K(157x21mm) Installation.

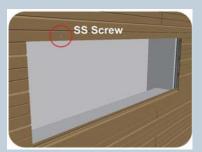
Confirm the metope is flat.

Fix Joist with Expansion screw. The space between two joists should be no more than 30cm.



When encounter the windows installing, the installation method as shown on the right.

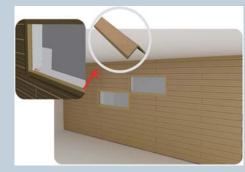




#### WPC WALL CLADDING

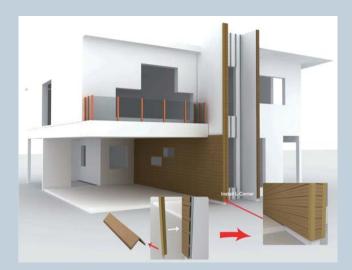
## INSTALLATION

Use L-corner to decorate the window's four frame.



Somtimes the outer wall cladding also need to install the L-corner.

As shown in FIG.





## OUTDOOR WPC WALL CLADDING

## **CONTACT**



